ALL-LITE

SSR-645

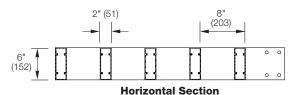
Extruded Aluminum Sunshade 6" deep • Rectangular Tube Blade

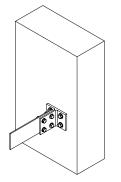
The SSR-645 extruded aluminum sunshade is designed to provide distinctive style to a building's exterior while keeping the building cool and saving energy by reducing glare and thermal load. It is ideal for sustainable or 'green' building construction. The SSR-645 is available in a wide array of anodized and painted finishes including custom color matching.

W

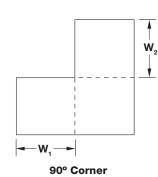
SSR-645 (standard)

*Dimensions furnished net O.D. (Centerline of mounting bracket to centerline of mounting bracket)





Exposed Mounting Bracket (standard)



Standard Construction

Material: Mill finish 6063-T5 extruded aluminum

Outrigger: 6" high \times 0.250" thick (152 \times 6.4) plate with flat front

Blades: 0.125" (3.2) thick rectangular tube style

Fascia: $6" \times 2" \times 0.125"$ thick $(152 \times 51 \times 3.2)$ rectangular tube

Minimum Size: 12" wide (305)

Maximum Size: Single section: Consult Factory

Multiple section: Unlimited

Projection: 24" (610), 36" (914), 42" (1067), 48" (1219), and

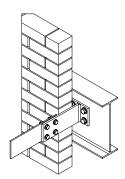
60" (1524)

Mounting Bracket: Exposed

Options

■ Factory finish:

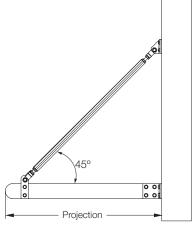
- High Performance Fluoropolymer 100% resin Newlar®/70% resin Kynar®
- Clear Anodize
- Integral Color Anodize
- Baked Enamel
- Tapered (top and bottom) outrigger
- Concealed mounting bracket
- Strut connection
- Shroud connection
- 90° corner



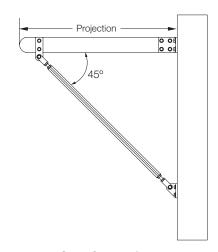
Concealed Mounting Bracket (optional)



NOTE: Dimensions in parentheses () are millimeters. Information is subject to change without notice or obligation.



Shroud Connection (optional)



Strut Connection (optional)